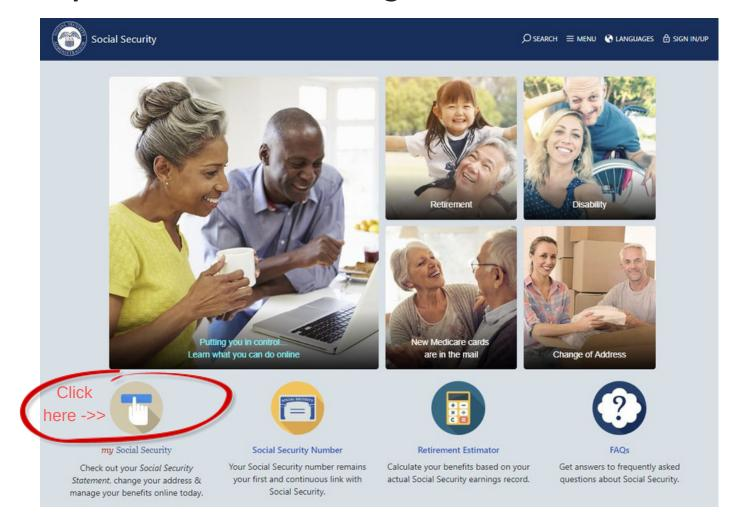


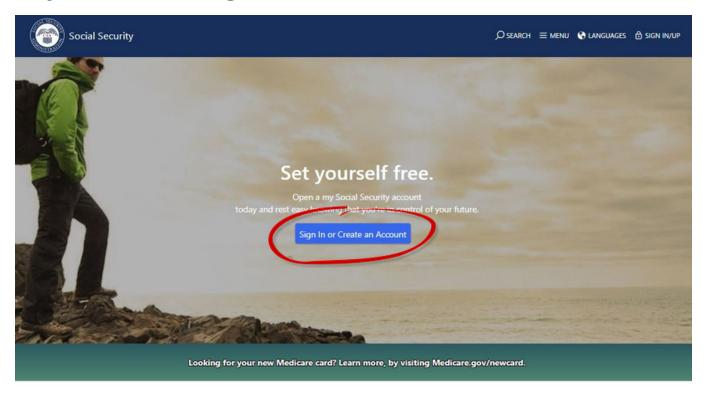
Navigating SSA.gov

Instructions to download your Social Security statement from www.ssa.gov (step by step with pictures)

Step 1: Go to www.ssa.gov

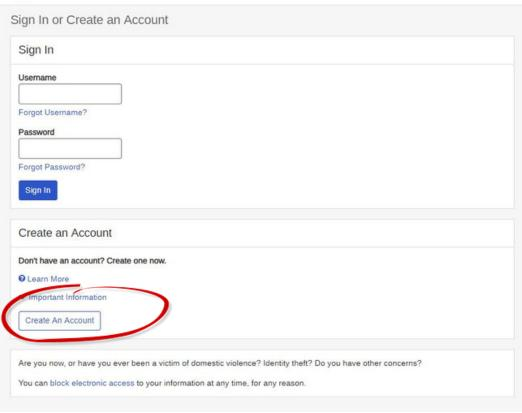


Step 2: click sign in/create account

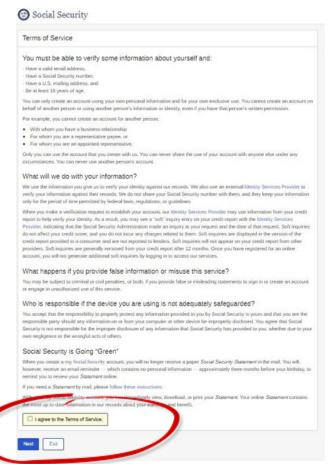


Step 3: Click Create an Account





Step 4: Check box and click next



Step 5: Complete Form then click 'next'



	you are
Your Name	
As shown on your Social : First N	Security card. M.I. Last Suffix
list.	I.I. Last Sullx
Social Security Number (S	SSN)
ate of Birth	
Month Day	Year
- ▼]	
Iome Address:	
	ness address unless it is also the place where you live. The information you provide here will not update an
nformation we have on fil	
ine 1	Line 2
City/Town	State/Territory ZIP Code
] [_ •]
Primary Phone: 1 don't	have a phone number.
We only need this to verify	y your identity.
L0-digit Number	
10-digit Number	
Add extra security	al of security to your account by entering an ungrade code that we will send you in the mail
Add extra security	el of security to your account by entering an upgrade code that we will send you in the mail.
Add extra security	
Add extra security	an upgrade code now?
Add extra security You may add an extra lev Would you like to request O Yes, let's start now.	an upgrade code now?
Add extra security You may add an extra lev	an upgrade code now?
Add extra security You may add an extra lev Would you like to request O Yes, let's start now.	an upgrade code now?
Add extra security You may add an extra level Would you like to request O Yes, let's start now. O No, maybe later.	an upgrade code now?
Add extra security You may add an extra lev Would you like to request O Yes, let's start now.	an upgrade code now?
Add extra security You may add an extra level Would you like to request O Yes, let's start now. O No, maybe later.	an upgrade code now?

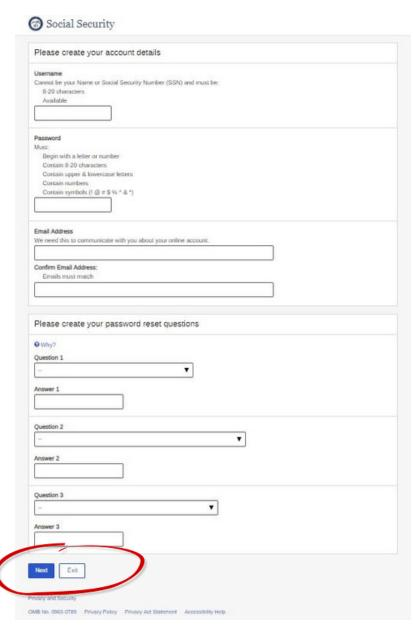
Step 6: Answer Financial Background questions.

These questions will be unique to you. They will be questions like "You opened a new line of credit in 2009, which of these banks did that occur with?" and it will list several options. Another common question is "Which of the follow streets have you not lived on?"

It is critical to answer these questions correctly. The SSA is trying to prevent Identity theft. If you get these questions wrong, you may have to call into the SSA to get your account unlocked.

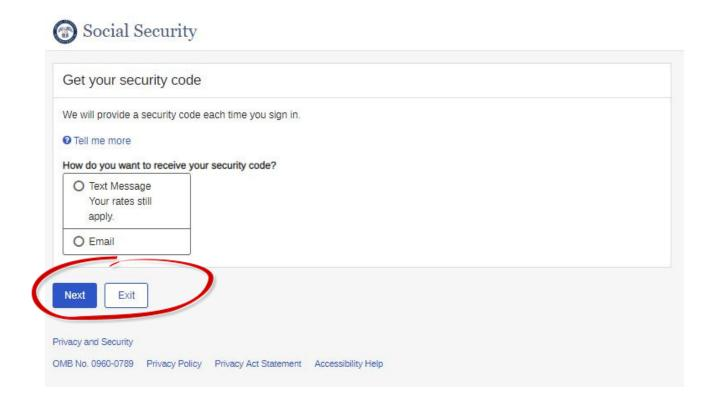
Step 7: Create Account details & click 'next'

You'll create a unique username and password here. Be sure to keep this info safe. You'll also need to choose 3 security questions to answer. Those will be used in the event that your account gets locked. Make sure to remember your answers!



Step 8: Confirm your identity (again).

This is another identity protection measure. Make sure to have easy access to your email or cell phone to be able to retrieve the confirmation code that will be sent. It is only valid for a few minutes!



Step 9: Account Created! Click 'Next'



Step 10: Agree to Terms of Use (again).

Check the box and click 'next'



Terms of Service

- I am using my Social Security account services with the account that I created myself using my own personal information and
 identity. I am not using a my Social Security account created by another person or created using another person's information or
 identity, even if I have that person's written permission.
- I will never share the use of my Social Security account with anyone else under any circumstances. I will never use another
 person's my Social Security account.
- I understand that my Social Security account contains U.S. Government information.
- I consent to the monitoring and recording of my use of my Social Security services, including any electronic communications (such as click-to-chat or messaging).
- . I understand that it is a federal crime to:
 - Give false or misleading statements to obtain information in Social Security records; or
 - · Deceive the Social Security Administration about an individual's identity.
- I understand that unauthorized use of my Social Security services is a misrepresentation of my identity to the federal government and could subject me to criminal or civil penalties, or both.
- I understand that the Social Security Administration may stop me from using my Social Security services online if it finds or suspects misuse.
- I accept that the responsibility to properly protect any information provided to me by the Social Security Administration is mine and that I am the responsible party should any information on or from my computer or other device be improperly disclosed.
- I agree that the Social Security Administration is not responsible for the improper disclosure of any information that the Social Security Administration has provided to me, whether due to my negligence or the wrongful acts of others.

The Social Security Administration is Going "Green"

With your my Social Security account, you can immediately view, download, or print your Social Security Statement. Your online Statement contains the most up-to-date information in our records about your earnings and benefit.

Remember, now that you have a my Social Security account, you will no longer receive a paper Statement in the mail. If you need a Statement by mail, please follow these instructions.

☐ I agree to the Terms of Service.			
Next	Exit		

Privacy and Security

OMB No. 0960-0789 Privacy Policy Privacy Act Statement Accessibility Help

Step 11: You're in your account!



John Doe Sign Out

Message Center Security Settings My Home Overview Overview Welcome, John! You last signed in on August 28, 2018 at 4:13PM EDT. Estimated Benefits Social Security Statement Earnings Record Replacement Documents A Message from Social Security: ▼ Your Social Security Statement... ☑ View Estimated Benefits Estimated Benefit at Full \$2,237 a month Retirement age (67) Last Reported Earnings: \$103,825 in 20 ☑ View Earnings Record Print / Save Your Full Statement Get a copy of your Statement in ormation and convenient, print-friendly format. Click here to download your SS Statement Download Your Statement Data How to use this file Save your Statement information as an XML file. Benefits & Payments You are not currently receiving Social Security benefits. Get a Benefit Verification Letter Need proof that you do not receive Social Security benefits? Here's your official letter. Social Security Card Replacement Request a Replacement Card Social Security Number: xxx-xx-1234 Date of Birth: April 18, 1956